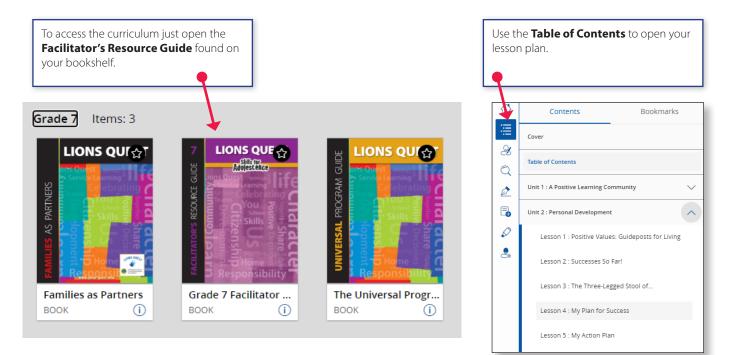
Lions Quest Online

Lions Quest Online offers evidence-based social and emotional learning instruction perfect for in-person or virtual classrooms. The program includes a variety of resources that support instruction at school, at home, and in the community.

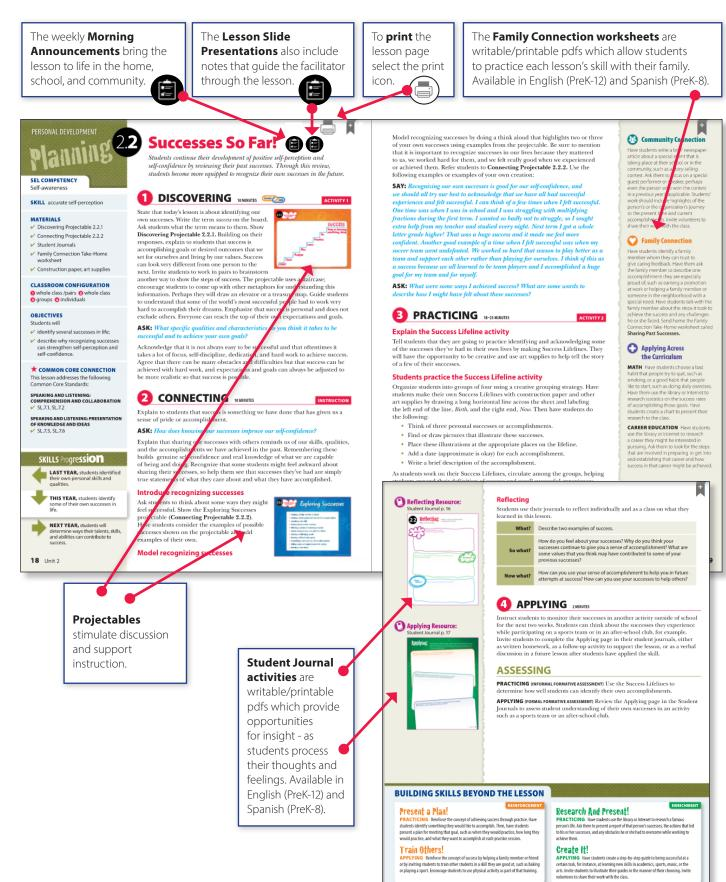




FACILITATOR'S RESOURCE	GUIDE		
Unit 1 – A Positive Learning Community		Unit 4 – Health and Prevention	
OPENER	0	OPENER	(
Lesson 1: You, Me, and Grade Three		Lesson 1: Our Amazing Bodies	
Lesson 2: We Care and it Shows		Lesson 2: Step Right Up	
Lesson 3: Together We Can Do It.		Lesson 3: Deciding to be Responsible	
Lesson 4: The Group Connection		Lesson 4: The Truth about Tobacco	
GROUPING PROTOCOLS	20	Lesson St Alcohol: The Inside Story	
Light 2 - Destand Development	-	Lesson & Refuse to Use Drugs	
Unit 2 – Personal Development OPENER	0	Lesson 7: When to Say "No"	
	_	the last the second sec	
Lesson 1: We Are Valuable	22	Unit 5 – Leadership and Service	

A list of **Enrichment Videos** included in the new **Lesson Presentation Slides** is found on the Table of Contents.

To open the ancillary materials that support each lesson just point and click.



LIONS QUEST LESSON SLIDE PRESENTATIONS

The Lesson Slide Presentations

- were created by teachers for teachers.
- reinforce cooperative, collaborative skills.
- provide teachers the opportunity to model accurate use of skills for students.
- are easy to use and reduce the amount of prep time needed to teach a Lions Quest lesson.

Each **Lesson Slide Presentation** implements Lions Quest's pedagogical philosophy and four-phase instructional design. The following slides are included in each presentation:

- Learning Target
- Discovering Activity (one or more slides)
- Connecting Activity (one or more slides)
- Practicing Activity (one or more slides)
- Reflecting
- Applying Activity



Each Lions Quest lesson has two document icons: Morning Announcements and Lesson Slide Presentation. Open the Lesson Slide Presentation by clicking on the icon

The Lesson Slide Presentation 🛛 🧨

includes instructional notes that guide the facilitator through the lesson. The instructional notes in each **Lesson Slide Presentation** follow the corresponding lesson found in the **Online Facilitator's Resource Guide.**

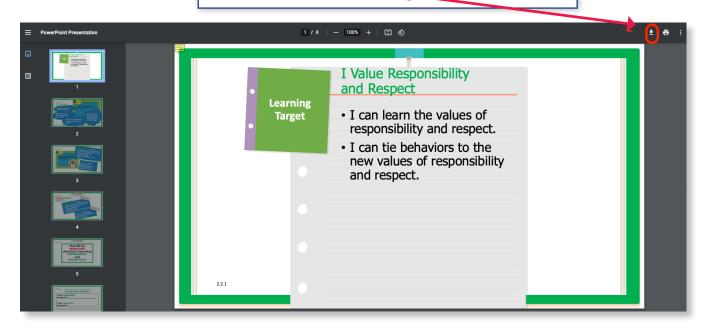
Hover over the comment icon in the upper left corner of each slide to open the presenter notes that contain the instructional notes for the slide.

Present er		
LEARNING TARGET: Introduce lesson title and share learning objectives ADVANCED PREP: Copies of Student Journal resource sheets for each student, or teacher should plan to project them on the white board and have students use a personal journal or composition tablet. MATERIALS:	.earning Target	I Va and
		• I c res
Family Connection Take-Home		• I c
	•	ne an

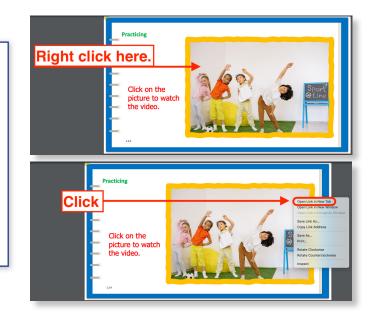
It may be necessary to clear the cache on your computer to view the updated **Facilitator's Guide** and newly added **Lesson Slide Presentations**.

LIONS QUEST LESSON SLIDE PRESENTATIONS

Lesson Slide Presentations can also be downloaded as PDFs and opened in <u>Adobe Acrobat Reader</u> or Adobe Acrobat. The instructional notes will be preserved in this format as well.

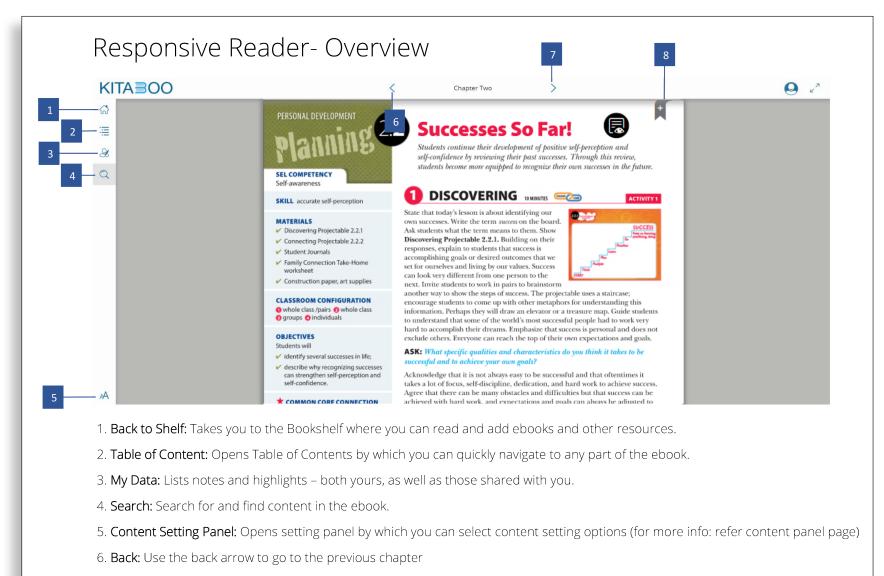


Lesson Slide Presentations may include Enrichment Videos that can be played for students right from the Lesson Slide Presentation. To play a video without closing the Lesson Slide Presentation, right click on the picture with the link to the video. A dialogue box will open. From the dialogue box, select *Open Link in New Tab.* The video will open in a new tab. (You can also select *Open Link in New Window* if you prefer. Opening a new tab will help you return to the Lesson Slide Presentation quickly and easily.)



A list of additional Enrichment Videos is found on the Table of Contents

Lions Quest Online allows you to search for keywords, make notes, and highlight important sections.



- 7. Next: Use the next arrow to go to the next chapter
- 8. Bookmark: Helps you to bookmark a page in the ebook.